

Let's Get Started!

PRODUCT SELECTION GUIDE



The Door Experience, Simplified_{sm}





A Gorgeous Entryway Made Just For You

You know that exterior doors make one of the largest impacts on your home's exterior and interior design. So why settle for boring and uninspiring when you can have beautiful, customized entryways – statement doors created just for you.

Ready to be inspired? Browse this book for details about what makes an Advisar door superior and then peruse our product options. Visit our website for even more inspiration.

Your Advisar contractor will place your order and install your door, in a fraction of the time of traditional suppliers.

Easy. Fast. Simple.

Because whatever your style, *complicated* isn't part of it.



CONTENTS

- **4** The Advisar Door System
- 8 Paints & Stains
- **12** Glass Options at a Glance
- 18 Clear & Textured
- 28 Decorative
- 48 Mini Blinds
- **52** Hardware



The Advisar Door System

GET TO KNOW YOUR DOOR

Beauty That's More Than Skin Deep

Every Advisar door is constructed from heavy-duty fiberglass. It comes pre-hung in a high-performance composite frame that resists damage from weather and rot. Our engineered sills block out air and water to keep the outdoors outside. Our seamless, plug-free glass frames mean no unsightly fasteners or screw holes. Our name-brand hardware and locksets are installed at the factory and feature a stronger security plate than others. And our factory-finished paints and stains are baked in to ensure a smooth, consistent finish every time. These are just some of the important details that separate our doors from the other guys'.

We don't settle for standard. When you rely on us, you can rest assured knowing that you'll receive the highest quality doors complete with precision finishes, top-of-the-line hardware, and essential security features.

Discover the Advisar difference today.







HIGH-PERFORMANCE DOOR SYSTEM

Engineered, weather-resistant construction

We deliver complete door systems. Every door is pre-hung in a high-performance composite frame that, unlike wood, resists damage from rot and weather. Plus, our engineered sills block out air and water. Believe it or not, many others don't. As a result, you get a door with greater strength and that requires less maintenance than traditional wood.

SQUARE EDGE VS. PROUD EDGE

Crafted to truly evoke the look of real wood

A proud edge protrusion is a beveled edge, and it's a dead giveaway that a door is not real wood. Advisar doors are all manufactured with smooth, square edges that evoke the look of real, solid wood.

PERFECTION DOWN TO THE SMALLEST FEATURE


Coordinated weather stripping colors that match, not clash

We put care and attention into every part of your door, ensuring that you're getting a masterfully designed entryway. For example, we let you pick your weather stripping color. Others might pick white as the standard, but with a black door, that just won't cut it.

SECURITY COMES STANDARD

Upgraded security at no extra charge

Our doors feature a strong security plate that comes standard. Other door manufacturers sell this for an extra cost.





UNMATCHED CONSISTENCY AND PRECISION

Make an impact the moment someone steps up to your entryway with exceptional aesthetic details that you simply won't find on stock doors. Our factory finishing techniques ensure a smooth, consistent look — every door, every time. Painting doors on the jobsite can lead to errors or damage. We avoid these issues by taking care of the finishing process so your contractor can focus on installing your new door.





AUTHENTIC WOODGRAIN TEXTURE

It's something you see, not feel

We apply all of our stains by hand to give an authentic woodgrain appearance that's smooth to the touch like real wood. Other door manufacturers think a textured surface is acceptable, but run your hand along real wood. It's not something you feel, it's something you see.

FACTORY-FINISHED PAINT & STAIN COLOR OPTIONS


Expertly applied for the highest aesthetics

All of our doors arrive pre-finished in your choice of popular paint or stain colors under factory-controlled conditions. Our state-of-the-art equipment, expert finishing techniques, and baked-in seal help provide excellent consistency and durability, every time.



Ask your Advisar contractor about our paint and stain color book. This will help you better envision your beautiful new door system.











ENERGY EFFICIENT GLASS

Premium designs packed with performance

Make a statement with one of our stunning decorative glass designs, which are available in low-e. That has a direct benefit on your home's energy efficiency by reducing heat flow and air leakage.



SEAMLESS GLASS FRAME

Smooth, plug-free design

Our Silhouette™ seamless glass frame adds an extra touch of elegance with its plug-free design that secures the glass internally. Say goodbye to unsightly fasteners or screw holes and hello to uninterrupted beauty. The exclusive frame design artfully conceals the fastening system for a seamless architectural appearance.

FINISHED TO MATCH HARDWARE

The look that's just right

Your selected hardware and locksets are beautifully finished to match and preinstalled for superior ease, quality, and appearance. Hardware is sourced from leading brands and includes electronic lockset and three-point security locking hardware options.

HIGHLY ENGINEERED PROTECTIVE PACKAGING

Doors delivered damage-free

With traditional door packaging, it's not uncommon for products to arrive damaged. That's unacceptable. So we invested in a new kind of packaging — highly engineered from top to bottom to protect our door systems from damage and you from frustration and delays.



For Your Protection


IMPACT-RATED DOORS AND GLASS

Advisar systems are available with impact-rated doors and glass that meet high-wind and coastal region codes.* Protect your entryway from extreme weather by telling your contractor to include this upgrade.

Hurricane Prone Regions



* All impact glass has been tested for structural integrity and meets the requirements of Wind Borne Debris testing.

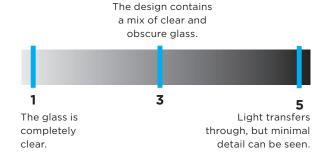


YOUR GUIDE TO GLASS

GLASS OPACITY (AND WHY IT MATTERS)

When it comes to doors and privacy, the glass you use matters.

Some glass styles are easy to see through, and some are harder to do so from a distance. We offer a variety of options that let you determine how much privacy you want, or don't want. Glass is available in a privacy rating from 1-5.



LIP LITE VS. FLUSH GLAZED

Designs to suit your style

Looking for decorative glass that's traditionally framed? Or maybe a more clean-lined, modern look?

We have you covered with our lip lite and flush glazed glass options. With the lip lite bold frame and smooth finish of flush glazed, we have options to suit any style.

IMPACT-RATED DOORS & GLASS

In the following pages of this guide, these icons indicate the level of security for each door and glass type.



Advisar doors are built to withstand the harshest weather conditions. If you're in a hurricane-prone area, fully High Velocity Hurricane Zone (HVHZ) compliant options are available with impact-rated door panels, glass, and sills.



Not in a hurricane zone, but looking for added durability and security for your door? Some options can include impact-rated glass as an added safety feature.






13



Hello Options!

PAGE 28

6/8 GLASS OPTIONS




PAGE 46



Hello Options!

8/0 GLASS OPTIONS


















17

GLASS STYLES



Glass Privacy Rating

1

Full Lite ♥♥

Hollister 3/4 Lite ♥♥



6'8 and 8'0

6'8 and 8'0

6'8 and 8'0







5

Cheyenne 1/2 Lite ♥♥

6'8 and 8'0 8'0 has 4 Lites

6'8 and 8'0









Craftsman 🕏

Full Lite ♥♥

3/4 Lite ♥♥

6'8 and 8'0


6'8 and 8'0

8'0 only

HVHZ









1 5



Full Lite ♥♥

6'8 and 8'0



Hollister 3/4 Lite ♥♥

6'8 and 8'0



6 Panel 1/2 Lite ♥♥

8'0 only



Cheyenne 1/2 Lite ♥♥

8'0 only



2 Panel 1/2 Lite **♥♥**

8'0 only



HVHZ

⊘ IMPACT GLASS



6'8 and 8'0


3/4 Lite **♡ ②** 6'8 and 8'0



1/2 Lite 👓 8'0 only









1 5



Full Lite





Hollister 3/4 Lite ♥♥

6'8 and 8'0



6 Panel 1/2 Lite ♥♥

6'8 and 8'0



Cheyenne 1/2 Lite ♥♥

6'8 and 8'0



2 Panel 1/2 Lite **♡♡**

6'8 and 8'0



3 Lite ♥♥

6'8 and 8'0 8'0 has 4 lites



Craftsman 🗸

6'8 and 8'0



Full Lite 🗸 🗸

6'8 and 8'0



3/4 Lite **♡**♥

6'8 and 8'0



1/2 Lite 🗸

6'8 and 8'0

HVHZ





All configurations available in Clear and Pearl for 2'8, 2'10 and 3'0 widths.

All configurations available in Chord for 2'8 and 3'0 widths.

Please refer to the online door builder for 2'0 and 2'6 width availability.

Impact glass is NOT available in Chord.



Full Lite Flush Glazed 🛇

6'8 and 8'0



4 Lite Modern Flush Glazed 🕏

6'8 and 8'0 8'0 has 5 Lites



3 Over 1 Craftsman Grid Flush Glazed 2

6'8 and 8'0



10 Lite Flush Glazed 🕏

6'8 and 8'0 8'0 has 12 Lites



3/4 Lite Flush Glazed 🗸

6'8 and 8'0



3/4 Lite Flush Glazed-8 Lite Grid ♥

6'8 and 8'0 8'0 has 10 Lites



3/4 Lite Flush Glazed-6 Lite Grid ♥

6'8 and 8'0 8'0 has 8 Lites



6'8 and 8'0

3/4 Lite Flush Glazed-4 Lite Grid ♥



Glazed-3 Lite Grid ♥

6'8 and 8'0 8'0 has 4 Lites



Full Lite ♥ 3/4 Lite ♥

6'8 and 8'0 6'8 and 8'0

✓ HVHZ







Glass Privacy Rating

1 5



Full Lite ♥♥

6'8 and 8'0



Hollister 3/4 Lite ♥♥

8'0 only



6'8 and 8'0 8'0 has 4 Lites



Craftsman 🕏

nd 8′0 6′8 and 8′0



Full Lite 🗸 🗸



6'8 and 8'0

8'0 only

HVHZ



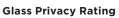
















Full Lite 🗸 🗸

6'8 only



Hollister 3/4 Lite ♥♥

8'0 only




3 Lite ♥♥

6'8 and 8'0 8'0 has 4 Lites





















Full Lite ♥♥

6'8 only



Hollister 3/4 Lite ♥♥

8'0 only



HVHZ







3





6'8 and 8'0

Hollister 3/4 Lite ♥♥

6'8 and 8'0



6 Panel 1/2 Lite **♥♥**

6'8 and 8'0



Cheyenne 1/2 Lite ♥♥

6'8 and 8'0



2 Panel 1/2 Lite ♥♥

6'8 and 8'0



3 Lite ♥♥

6'8 and 8'0 8'0 has 4 Lites.



Craftsman 🕏

6'8 only



6 Panel Small Lite

6'8 only



Full Lite ♥♥

6'8 and 8'0



3/4 Lite **♡**♥ 6'8 and 8'0



1/2 Lite 🗸 🗸

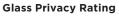
6'8 and 8'0

HVHZ

1











Full Lite ♥♥

6'8 and 8'0



Hollister 3/4 Lite ♥♥

6'8 and 8'0



6 Panel 1/2 Lite ♥♥

6'8 and 8'0



Cheyenne 1/2 Lite ♥♥

6'8 and 8'0



2 Panel 1/2 Lite ♥♥

6'8 and 8'0



Craftsman 🕏

6'8 and 8'0



3 Lite 🗸 🗸

6'8 and 8'0 8'0 has 4 Lites.



♥ HVHZ

⊘ IMPACT GLASS





6'8 and 8'0



6'8 and 8'0



















Full Lite 🗸

6'8 and 8'0



Hollister 3/4 Lite ♥♥

6'8 and 8'0



6 Panel 1/2 Lite **♡♡**

8'0 only



Cheyenne 1/2 Lite ♥♥

8'0 only



2 Panel 1/2 Lite ♥♥

8'0 only



Full Lite 🗸 🗸



3/4 Lite **♡ ②**


6'8 and 8'0

6'8 and 8'0

HVHZ









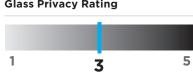
Full Lite 🗸 🗸

6'8 and 8'0



Hollister 3/4 Lite ♥♥

8'0 only







HVHZ





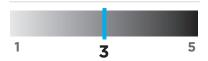














Full Lite **♥ ♥** 6'8 only



Hollister 3/4 Lite ♥♥



Hollister Oval **♥♥** 6'8 only



6 Panel 1/2 Lite **♥♥** 8'0 only



Cheyenne 1/2 Lite ♥♥

8'0 only



2 Panel 1/2 Lite 🗸

8'0 only



HVHZ

⊘ IMPACT GLASS



3/4 Lite **♥**♥

6'8 only


8'0 only













Hollister 3/4 Lite ♥♥ 6'8 only



Hollister Oval **♥**♥

6'8 only



6 Panel 1/2 Lite **♡♡**

8'0 only



Cheyenne 1/2 Lite ♥♥

8'0 only



2 Panel 1/2 Lite **♥♥**

8'0 only



HVHZ

⊘ IMPACT GLASS



1/2 Lite 🗸

6'8 only

8'0 only





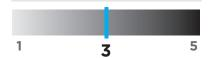














6'8 and 8'0



Hollister 3/4 Lite ♥♥



Hollister Oval **♥♥**



6'8 only



6 Panel 1/2 Lite ♥♥

6'8 and 8'0



Cheyenne 1/2 Lite ♥♥

6'8 and 8'0



2 Panel 1/2 Lite 🗸

6'8 and 8'0



HVHZ

⊘ IMPACT GLASS



Full Lite ♥♥ 6'8 and 8'0



3/4 Lite **♥**♥

6'8 and 8'0



1/2 Lite 🗸 🗸

8'0 only



















Full Lite ♥♥

6'8 only



3/4 Lite **♥♥**

6'8 and 8'0



1/2 Lite 🗸 🕏

6'8 and 8'0



Hollister Oval **♥♥**

6'8 only



HVHZ

⊘ IMPACT GLASS



Full Lite 🗸 🗸

6'8 only



3/4 Lite **♡ ②**

6'8 and 8'0



1/2 Lite 🗸 🕏

6'8 and 8'0



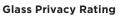
















ruii Lite 🗸 🗸



Full Lite Flush Glazed

6'8 and 8'0



Hollister 3/4 Lite ♥♥

8'0 only



1/2 Lite **♡ ②**

6'8 only



Full Lite 🗸 🗸

6'8 and 8'0



Full Lite Flush Glazed

6'8 and 8'0



3/4 Lite **♡ ②**

8'0 only



1/2 Lite 🗸 🕏

6'8 only

HVHZ

⊘ IMPACT GLASS











6 Panel 🗸

6'8 and 8'0



Cheyenne 🗸

6'8 and 8'0



2 Panel 🗸

6′8 and 8′0



Craftsman

6'8 and 8'0



Full Lite* ♥♥

6'8 and 8'0

3/4 Lite **♡ ②**

and 8'0 8'0 only



⊘ IMPACT GLASS

*Available in Clear for Solid Doors.







HARDWARE FEATURES

SECURITY

Unlock added security with multi-point hardware

Three locks are better than one, right? Our multi-point locking system provides protection and peace of mind with the power of three full deadbolts and a solid lock design. In addition to added security, this hardware adds strength to your door panel by pulling it into perfect alignment. It also means a better fit to keep out air, water, insects, and other intruders.

SMART TECHNOLOGY

Keyless entry makes access easy

Say goodbye to keys with smart technology. There is no need to sacrifice convenience for security with our selection of smart hardware options. Smart hardware makes getting in the door as easy as having your smartphone on you, punching in an access code, or using an app to unlock your door.

MANAGE YOUR LOCKS FROM ANYWHERE

Home security in the palm of your hand

The hardware app turns your smartphone into a home security tool. It allows you to manage lock settings and access codes, set access schedules for certain people, and monitor activity.



PRODUCT OFFERINGS: 6/8 SLABS & GLASS

Std Only Not Available w/ Impact Slab or Glass WBD Available w/ Impact Glass only HVHZ Available w/ Impact Slab and Glass					8			1	•	₩ ₩ ₩
	Panel Config	Panel	Element	Chelsea	Georgian	Naples	Focus	Kordella	Rozet	Panama
	6 Panel					Std Only				
	Craftsman		WBD			WBD	WBD			
	3 Lite		HVHZ			HVHZ	HVHZ			
	Hollister Oval				HVHZ				HVHZ	HVHZ
	2 Panel, 6 Panel, Cheyenne, 1/2 Lite		HVHZ			HVHZ				HVHZ
FIGS	Hollister 3/4 Lite		HVHZ		HVHZ	HVHZ		HVHZ	HVHZ	HVHZ
6/8 CONFIGS	Full Lite		HVHZ	HVHZ		HVHZ	HVHZ	HVHZ	HVHZ	HVHZ
	3/4 Lite Flush Glazed									
	Full Lite Flush Glazed									
	1/2 Sidelite		HVHZ			HVHZ				
	3/4 Sidelite		HVHZ		HVHZ	HVHZ		HVHZ		HVHZ
	Full Sidelite		HVHZ	HVHZ		HVHZ	HVHZ	HVHZ	HVHZ	HVHZ
	3/4 Flush Sidelite									
	Full Flush Glazed Sidelite									

54



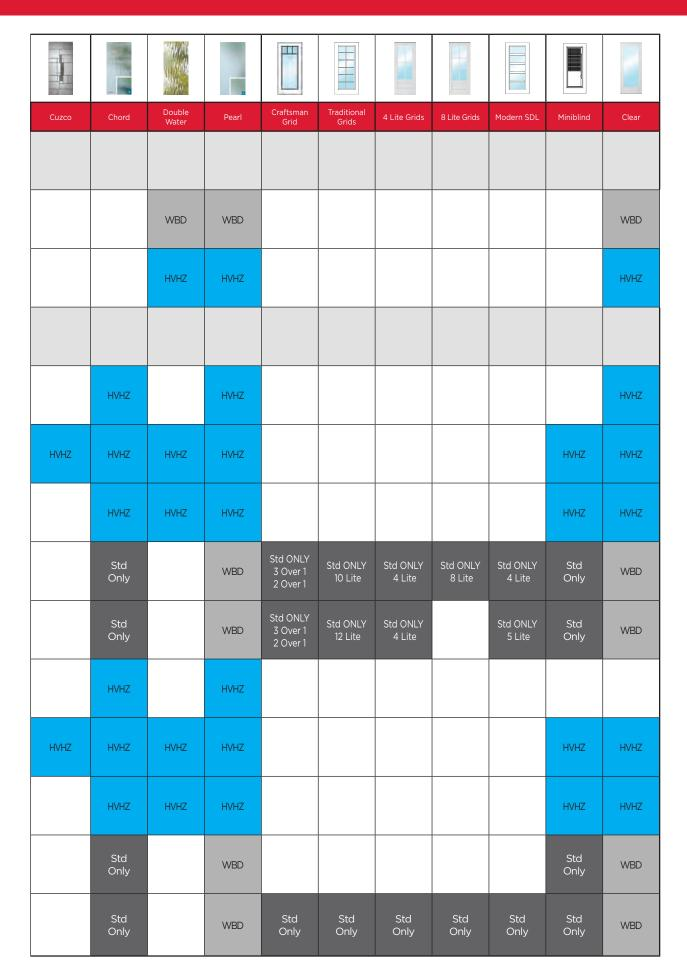
Cuzco	Chord	Double Water	Pearl	Craftsman Grid	Traditional Grids	4 Lite Grids	6 Lite Grids	Modern SDL	Miniblind	Clear
		WBD	WBD							WBD
		HVHZ	HVHZ							HVHZ
			HVHZ						HVHZ	HVHZ
	HVHZ		HVHZ							HVHZ
HVHZ	HVHZ	HVHZ	HVHZ						HVHZ	HVHZ
	Std Only		WBD	Std ONLY 3 Over 1 2 Over 1	Std ONLY 8 Lite	Std ONLY 4 Lite	Std ONLY 6 Lite	Std ONLY 3 Lite		WBD
	Std Only		WBD	Std ONLY 3 Over 1 2 Over 1	Std ONLY 10 Lite	Std ONLY 4 Lite		Std ONLY 4 Lite	Std Only	WBD
			HVHZ						Std Only	
	HVHZ		HVHZ							
HVHZ	HVHZ	HVHZ	HVHZ						HVHZ	HVHZ
	Std Only		WBD	Std Only	Std Only	Std Only	Std Only	Std Only		WBD
	Std Only		WBD	Std Only	Std Only	Std Only	Std Only	Std Only	Std Only	WBD

PRODUCT OFFERINGS: 8/0 SLABS & GLASS

W	Only Not Available w BD Available w/ Im (HZ Available w/ Im			8			f	•		
	Panel Config	Panel	Element	Chelsea	Georgian	Naples	Focus	Kordella	Rozet	Panama
	6 Panel									
	Craftsman		WBD			WBD	WBD			
	4 Lite		HVHZ			HVHZ	HVHZ			
	Hollister Oval									
	2 Panel, 6 Panel, Cheyenne, 1/2 Lite		HVHZ		HVHZ	HVHZ		HVHZ	HVHZ	HVHZ
8/0 CONFIGS	Hollister 3/4 Lite		HVHZ	HVHZ		HVHZ	HVHZ	HVHZ	HVHZ	HVHZ
	Full Lite		HVHZ	HVHZ		HVHZ		HVHZ		HVHZ
	3/4 Lite Flush Glazed								HVHZ	
	Full Lite Flush Glazed									
	1/2 Sidelite		HVHZ		HVHZ	HVHZ				HVHZ
	3/4 Sidelite		HVHZ	HVHZ		HVHZ	HVHZ	HVHZ	HVHZ	HVHZ
	Full Sidelite		HVHZ	HVHZ		HVHZ		HVHZ		
	3/4 Flush Sidelite								HVHZ	
	Full Flush Glazed Sidelite									

56





To Recap

THE ADVISAR ADVANTAGE

Our doors are engineered to delivery maximum quality, design, and function. The difference is in the details.

Designed-to-Order

Premium Fiberglass Construction

Solid Core Construction

Engineered Sills

Factory-Applied Paint and Stain

Authentic Woodgrain Appearance

Exclusive Glass Designs

ENERGY STAR® Glass

Silhouette™ Seamless Glass Frame

Finished-to-Match Hardware

Square Edge Design

Strong Security Plate

Coordinated Weather Stripping

Visit Advisar.com





Designed-to-Order Doors

THE DOOR EXPERIENCE, SIMPLIFIED

Finally, a straightforward and easy way to buy a door. We changed the process to help you get a high-quality, completely custom door system, on your schedule. No more waiting weeks. No more wrong orders. Just quality doors without the delay. Visit advisar.com to learn more.

It's your time and money. Rely on Advisar for a beautiful statement door that will last for years to come.

Visit advisar.com to get started